



BasicOS

Introduction

Ludovic Apvrille ludovic.apvrille@telecom-paris.fr Eurecom, office 470

https://perso.telecom-paris.fr/apvrille/BasicOS/



Outline

Introduction to OS

The Rasics of (

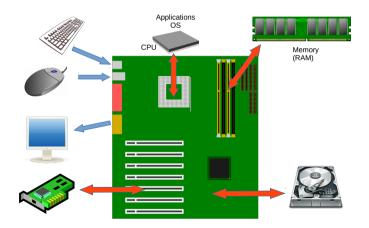
Advanced Concepts in (

Protection and System Calls

000

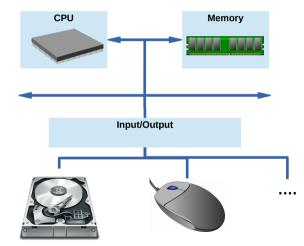
What is a Computer System?

In other words: what are the main components of a PC?



000

Computer System: Simplified View



What is an Operating System?

Definition

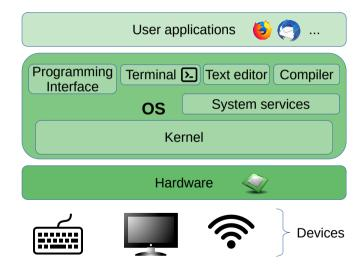
The most fundamental program of a computer system

Objectives

Make computers convenient to use i.e. simplify programmers' tasks

- Abstract hardware concerns
 - e.g., simplify memory allocations
- Use hardware in an efficient manner
- Security
 - Protect systems from wrong and malicious utilizations

Layers of a Computer System



IP PARIS

Introduction to OS

Main Services



- Program execution
- Resource allocation and release
- I/O operations
- Files handling
- Communication
 - Between programs running on the same computer
 - Between programs running on different computers
- Error detection or handling
 - Hardware failure, illegal memory access, illegal instruction, exception (divide by zero)
- Accounting
- Security

While ensuring

- Fase of use
- Efficiency
- System protection

Operating Systems: a Chronology

$1950 \rightarrow 1960$: transistors

First OS written in assembly language

$1970 \rightarrow 1980$: integrated circuits

- From millions of code of assembly language \rightarrow C
- CPU and memory partitioning
- Genenis of UNIX

$1980 \rightarrow \text{now}$: large scale integrated circuits

- Graphical user interfaces, networking
- GNU/Linux, Windows, macOS, Solaris, Android,



Apple II, 1977-1988 (source = Wikipedia)

UNIX: History



Idea originated in 1965

- Research lab of AT&T (Bell Labs)
- Idea of Ken Thompson: develop what no computer company was ready to provide i.e. a multi-user and multiprocessing OS

Advanced Concepts in C

- Multics created in cooperation with MIT and General Electric
- Less complex version of Multics: UNIX, operational at Bell Labs in 1971
 - Fully written in assembly language

Diffusion in acamedia and companies

- Code is modified by graduate students to make UNIX more robust
- Rewritten in C

GNU/Linux (Free Software)

 $\mathsf{GNU}/\mathsf{Linux}$ (a.k.a. Linux) = GNU Operating System + the Linux kernel





The GNU Operating System

- GNU's Not Unix!
- Applications, libraries, and developer tools
- Started in 1984



The Linux Kernel

- Created in 1991 by Linus Torvalds
- See next slide





IP PARIS

Introduction to OS

First Post by Linus Torvald

comp.os.minix >

What would you like to see most in minix?

285 posts by 262 authors 🔻 G+1



Linus Benedict Torvalds

Hello everybody out there using minix -

I'm doing a (free) operating system (just a hobby, won't be big and professional like gnu) for 386(486) AT clones. This has been brewing since april, and is starting to get ready. I'd like any feedback on things people like/dislike in minix, as my OS resembles it somewhat (same physical layout of the file-system (due to practical reasons) among other things).

I've currently ported bash(1.08) and gcc(1.40), and things seem to work. This implies that I'll get something practical within a few months, and I'd like to know what features most people would want. Any suggestions are welcome, but I won't promise I'll implement them :-)

Linus (torv...@kruuna.helsinki.fi)

PS. Yes - it's free of any minix code, and it has a multi-threaded fs. It is NOT protable (uses 386 task switching etc), and it probably never will support anything other than AT-harddisks, as that's all I have :- (



IP PARIS

Introduction to OS

000

And a Recent Post by Linus Torvald...

* Linux 5.19
2022-08-01 12:47 `Build regressions/improvements in v5.19 Geert Uytterhoeven
2022-08-01 16:52 `Linux 5.19 Tony Luck
0 siblings, 2 replies; 5* messages in thread
From: Linux Forvalds @ 2022-07-31 21:43 UTC (permalink / raw)
To: Linux Kernel Mailion List

So here we are, one week late, and 5.19 is tagged and pushed out.

The full shortlog (just from rc8, obviously not all of 5.19) is below, but I can happily report that there is nothing really interesting in there. A lot of random small stuff.

In the diffstat, the loongarch updates stand out, as does another batch of the networking sysctl READ_ONCE() annotations to make some of the data race checker code happy.

Other than that it's really just a mixed bag of various odds and ends.

On a personal note, the most interesting part here is that I did the release (and am writing this) on an arméd laptop. It's something I've been waiting for for a loong time, and it's finally reality, thanks to the Asahi team. Me've had arméd hardware around running Linux for a long time, but none of it has really been usable as a development platform until now.

It's the third time I'm using Apple hardware for Linux development — I did it many years ago for powerpc development on a ppc970 machine. And then a decade+ ago when the Macbook Air was the only real thin—and—lite around. And now as an arm64 platform.

Not that I've used it for any real work, I literally have only been doing test builds and boots and now the actual release tagging. But I'm trying to make sure that the next time I travel, I can travel with this as a laptop and finally dogfooding the arm64 side too.

Anyway, regardless of all that, this obviously means that the merge window (*) will open tomorrow. But please give this a good test run before you get all excited about a new development kernel.



Outline

Introduction to OS

The Basics of C

Advanced Concepts in C

Protection and System Call



C in a nutshell

- Developed by Dennis Ritchie, early 70s, for UNIX
- Low-level language
 - Direct manipulation of memory addresses
 - Incorporate assembly language

Why programming in C (and not in python, ...)?

Partially covered

- Basic control structure (for, if, etc.)
- Macros
- Compilation, multi-file project

Covered

- Library functions and system calls
- Pointers and memory allocations
- Characters and strings

Advanced Concepts in C

Introduction to OS

Helloworld in C

#include <stdio.h>

```
int main() {
    printf("Hello World!\n");
    return 0;
}
```

- printf is a function of the C library (a.k.a. "libC")
- Use "man" to have an information on a function:

```
$ man —s 3 printf
PRINTF(3)
```

Linux Programmer s

```
NAME
```

```
printf, fprintf, ...
```

SYNOPSIS

```
#include <stdio.h>
```

Compilation and Execution

Compilation transforms a C program into machine language

- Files is compiled for the host Operating System
- \$ gcc -o hello helloworld.c
 - Execution creates a process in the OS
- \$./hello Hello World!

Advanced Concepts in C

Introduction to OS

Enhanced Helloworld in C

Taking as argument a first name

```
#include <stdio.h>
int main(int argc, char *argv[]) {
    if (argc < 2) {
        printf("Usage: ./hello <First Name>\n");
        return 1:
    printf("Hello %s!\n", argv[1]);
    return 0;
```

Enhanced Helloworld in C (Cont.)

Taking as argument "Last_First" names, and printing "Hello First Last!"

```
#include <stdio.h>
#include <string.h>
void usage() {
    printf("Usage: ./HelloFirstLastName <Lastname_Firstname>. Maximum size
                of input: 49 characters\n");
int main(int argc, char *argv[]) {
    if (argc < 2) {
        usage();
        return 1:
    if (strlen(argv[1]) >= 50) {
        usage():
        return 1;
```

Advanced Concepts in C

Introduction to OS

Enhanced Helloworld in C (Cont.)

```
int index = 0;
char *total = argv[1];
int max = strlen(total);
int found = 0:
while(index < max) {</pre>
  if (total[index] == '_') {
        found = 1: break:
  index ++:
if (found == 0) {
  usage();
  return -1:
```

Enhanced Helloworld in C (Cont.)

```
char firstName[50], lastName[50];
memcpy(lastName, total, index);
lastName[index] = ', 0':
memcpy(firstName, &total[index+1], max-index);
firstName[max-index] = '\0';
printf("Hello %s %s!\n", firstName, lastName);
return 0;
```

Advanced Concepts in C

•00000000000

P PARIS

Introduction to OS

Outline

Introduction to OS

The Basics of C

Advanced Concepts in C

Protection and System Calls

Process Data



Data of processes are stored in memory

Various data of a process

- Program code = text section (static)
- Current Activity
 - Program counter = Processor's register
 - Next instruction to execute
- Stack: function calls are stored in a LIFO manner.
 - Function parameters
 - Return address
 - Local variables
- Heap: Data section



Memory Layout of a C Program

High address Environment data Stack Main() foo1() malloc1() Heap Uninitialized data Uninitialized data Text (=code) Low address

Advanced Concepts in C

00000000000

IP PARIS

Memory Allocation in C Programs

Allocation in the stack

Function calls, function parameters, local variables

```
myLovelyFunction(int y) {
    char tab[50];
    ...
}
```

Allocation in the heap

free (name):

```
Memory allocations with \mathit{malloc()}, disallocation with \mathit{free()}
```

```
char * myLovelyFunction(int size) {
    char * name = (char *) ( malloc (sizeof(char) * size));
    ...
    return name;
}
```

int a:

Memory Allocation in C Programs: Example

Advanced Concepts in C

```
int funnyAllocation(char *buf, int b) {
 a = 5:
 b = b + 1:
  strcpv(buf. "hello"):
 return 7:
int main( int argc, char*argv[] ) {
 int b = 3:
 char *buf = (char *) ( malloc(sizeof(char) * 20) );
 int returned = funnyAllocation(buf, b);
  printf("The returned value is: %d\n", returned);
  printf("The value of b is: %d\n", b);
  printf("The content of buf is: %s\n", buf);
  free (buf);
```

Memory Allocation in C Programs (Cont.)

Advanced Concepts in C

00000000000

\$ gcc -Wall -o procmem procmem.c

\$./procmem The returned value is: 7 The value of b is: 3 The content of buf is: hello

Advanced Concepts in C

0000000000000

Introduction to OS

Values (*) and Addresses (&)

```
void updateValue(int *p) {
   *p = 10:
int main() {
   int x = 5:
    printf("Before. Value of x: %d\n", x);
    printf("Before. Adress of x: %p\n". &x):
    updateValue(&x);
    printf("After. Value of x: %d\n", x);
    printf("After. Address of x: %p\n", &x);
   return 0;
```

Values (*) and Addresses (&) (Cont.)

Advanced Concepts in C

0000000000000

\$./pointers Before. Value of x: 5 Before, Adresse of x: 0x7ff7be3193c8 After. Value of x: 10 After, Address of x: 0x7ff7be3193c8

Advanced Concepts in C

000000000000

Introduction to OS

Memory Allocation Error

```
void updateValue(int *p) { *p = 10; }
int main() {
    int *x = (int *)1200000;
    printf("Before. Value of x: %d\n", *x);
    printf("Before. Adresse of x: %p\n", x);
    updateValue(x);
    printf("After. Value of x: %d\n", *x);
    printf("After. Address of x: %p\n", x);
$ ./pointers
Segmentation fault: 11
```

How to solve this problem?

IP PARIS

Introduction to OS

Structures

#include <stdio.h>

```
#include <math.h>
typedef struct {
    double x;
    double v:
} Point:
// Function to compute the distance between two points
double distance(Point a, Point b) {
    double dx = a.x - b.x:
    double dv = a.v - b.v:
    return sqrt(dx * dx + dy * dy);
int main() {
    Point p1; p1.x = 0.0; p1.y = 0.0;
    Point p2 = \{3.0, 4.0\}:
    printf("The distance between p1 and p2 is: %f\n", distance(p1, p2));
    return 0:
```

Advanced Concepts in C

Structures and pointers

```
#include <stdio.h>
#include <math.h>
#include <stdlib.h>
typedef struct {
    double x:
    double v:
  Point:
// Function to compute the distance between two points
double distance(Point *a, Point *b) {
    double dx = a \rightarrow x - b \rightarrow x:
    double dy = a \rightarrow y - b \rightarrow y;
    return sqrt(dx * dx + dy * dy);
int main() {
    Point *p1 = (Point*) malloc(sizeof(Point));
    Point *p2 = (Point*) malloc(sizeof(Point));
```

Structures and pointers (Cont.)

```
if (p1 = NULL || p2 = NULL) {
        printf("Memory not allocated.\n");
        return 1:
    p1->x = 0.0; p1->y = 0.0; p2->x = 3.0; p2->y = 4.0:
    printf("The distance between p1 and p2 is: f^n, distance(p1, p2));
    free(p1); free(p2);
    return 0:
$ ./distance
The distance between p1 and p2 is: 5.000000
```

Advanced Concepts in C

Outline

Protection and System Calls



Hardware Protection



Protection of what?

- Devices
 - Prevent illegal use of devices
- Memory
 - Prevent a process from accessing the memory of the OS and of another processes
- CPU
 - Prevent illegal instructions
 - Prevent a process from jeopardizing processing resources

ightarrow Dual Mode

One hardware protection is called **Dual Mode**

Dual Mode of Processors

User mode

Privileged assembly instructions cannot be executed

> \bullet \rightarrow If so, the system raises an interrupt

Monitor mode

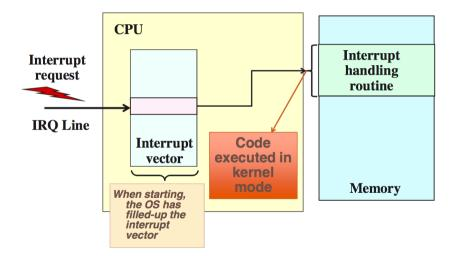
Advanced Concepts in C

- = Supervisor mode, system mode, privileged mode, kernel mode, etc.
 - In this mode, privileged assembly instructions can be executed
 - Not related at all to the administrator or root of a machine

Mode switching

- ullet Monitor mode o user mode: a specific assembly instruction
- User mode → monitor mode: interrupt (a.k.a. "trap")

Interrupts





Protection: Use of Dual Mode



- 1. Hardware starts in monitor mode
- 2. OS boots in monitor mode
- 3. OS starts user processes in user mode
 - So, user processes cannot execute privileged instructions
- 4. When an interrupt occurs:
 - Hardware switches to monitor mode
 - Routine pointed to by interrupt vector is called
 - Vector was setup by the OS at boot time



The Operating System is in monitor mode whenever it gains control, i.e., when its code is executed in the CPU

IP PARIS

Introduction to OS

Hardware Protection



Goals

Prevent instructions that shall not be executed

 Divide by zero, privileged instruction in user mode, access to a bad memory access

Advanced Concepts in C

Mechanisms

- Hardware detects illegal instructions and accordingly generates interrupts
- The control is transferred to the OS
 - Faulty program is aborted
 - Error message (popup window, message in console or terminal)
 - Program's memory may be dumped for debug purpose
 - Under Unix, it is dumped to a file named core
- If faulty element = OS: blue screen, kernel panic, ...

Manual pages

Help on functions provided by the OS

- Section 1: shell functions
- Section 2 : system calls (see next slides)
- Section 3: functions of LibC (library for C programs)

Advanced Concepts in C

Examples

```
$ man Is
                                                               User Commands
LS(1)
       Is - list directory contents
$ man sleep
                                                               User Commands
SLEEP(1)
       sleep - delay for a specified amount of time
$ man -s3 sleep
SLEEP(3)
                                                         Linux Programmer s Manual
       sleep — sleep for a specified number of seconds
```

System Calls (a.k.a. "Syscalls")

Definition

- Interface between user processes and the Operating System
- Executed in monitor mode → ability to execute privileged instructions

Advanced Concepts in C

- Windows: systems calls are included in the Win32/Win64 API
- Solaris

```
$ man -s2 read
System Calls
NAME
        read, ready, pread — read from file
SYNOPSIS
#include <unistd.h>
ssize_t read(int fildes, void *buf, size_t nbvte);
```

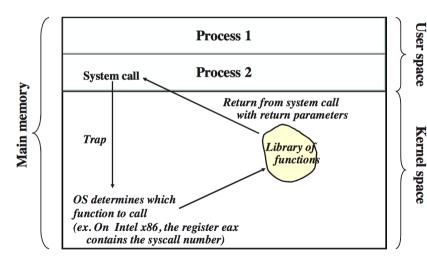
macOS (Similar result in GNU/Linux)

```
$ man -s2 read
READ(2) BSD System Calls Manual READ(2)
NAME
     pread, read, ready - read input
```

P PARIS

Introduction to OS

System Calls: Implementation



Categories of System Calls

- Process control
 - Create, allocate and free memory, exit, . . .
- File manipulation
 - Create, open, close, read, write, attributes management, ...
- Device manipulation
 - Request, read, write, attributes management, ...
- Getting and setting system related information
 - Time management, process management, ...
- Communications
 - Send or receive messages, create communication links, . . .

System Calls: an Example

Objective: Making a program that takes as input a text and a path to a file and that writes the text to the specified file

```
#include < stdlib.h>
#include < stdio.h>
#include <fcntl.h>
#include <unistd.h>
#include <string.h>
int main(int argc, char*argv[]) {
  int out_fd:
  int written:
  if (argc < 3) {
    printf("usage: writeToFile <file > <text > \n");
    exit(1): // in bash, a non zero code means an error
  char * file = argv[1];
  if ( (out_fd = open(file, O_WRONLY | O_SYNC | O_CREAT)) < 0) {
    printf("Could not open the file %s\n", file);
    exit (1);
```

System Calls: an Example (Cont.)

```
char * toBeWritten = argv[2];
written = write(out_fd, toBeWritten, strlen(toBeWritten));
if (written < strlen(toBeWritten)) {</pre>
  printf("Write in file %s failed\n", file);
  exit (1):
if (close(out_fd) < 0) {
  printf("Could not close the file %s\n", file);
printf("Text %s successfully written to %s\n". toBeWritten. file):
exit(0):
```

System Calls: an Example (Cont.)

- Compilation, execution (in GNU/Linux)
- \$ gcc -Wall -o writeToFile writeToFile.c
- \$./writeToFile /tmp/test helloworld Text helloworld successfully written to /tmp/test
- \$ cat /tmp/test helloworld
 - Another way to do (i.e., without our program):
- \$ echo hellothere > /tmp/test
- \$ cat /tmp/test hellothere