A New Quantization Optimization Algorithm for the MPEG Advanced Audio Coder Using a Statistical Subband Model of the Quantization Noise

Olivier Derrien, Pierre Duhamel, Fellow, IEEE, Maurice Charbit, and Gaël Richard, Member, IEEE

Abstract-In this paper, an improvement of the quantization optimization algorithm for the MPEG Advanced Audio Coder (AAC) is presented. This algorithm, given a bit-rate constraint, minimizes the perceived distortion generated by the signal compression. The distortion can be related to the quantization error level over frequency subbands through an auditory model. Thus, optimizing the quantization requires knowledge of the rate-distortion function for each subband. When this function can be modeled in a simple way, the algorithm can take a one-loop recursive structure. However, in the MPEG AAC, the rate-distortion function is hard to characterize, since AAC makes use of nonlinear quantizers and variable length entropy coders. As a result, the standard algorithm makes use of two nested loops with a local decoder, in order to measure the error level rather than predicting its value. We first describe a partial subband modeling of the rate-distortion function of interest in the MPEG AAC. Then, using a statistical approach, we find a relationship between the error level and the so-called quantization "scale-factor" and propose a new algorithm that is basically similar to a classical one loop "bit allocation" process. Finally, we describe the complete algorithm and show that it is more efficient than the standard one.

Index Terms—Bit-rate constraint, distortion constraint, optimization algorithm, perceptual audio coding, scale-factor, statistical model, subband quantization.

I. INTRODUCTION

A perceptual audio coder is a frequency domain coder which aims, under a bit-rate constraint, to minimize a measure of distortion significantly related to auditory perception [1]. The quantization error (or quantization noise) introduced by the coding process is properly shaped along frequency subbands in such a way that the error is totally or partially masked by the signal itself. Thus, coding the audio signal on each time-window requires: 1) an estimation of the error shaping that is compatible with the required bit rate and 2) a tuning of the quantization stage in such a way that this error shaping is met as precisely as possible.

Manuscript received September 22, 2003; revised April 11, 2005. The associate editor coordinating the review of this manuscript and approving it for publication was Dr. Ravi P. Ramachandran.

O. Derrien was with the Signal and Image Processing Department-ENST/TSI, 75634 PARIS Cedex 13, France. He is now with the Signal, Information and System Laboratory-ISITV/SIS, Université du Sud Toulon-Var, BP 132-83957 LA GARDE Cedex, France (e-mail: olivier.derrien@univ-tln.fr).

P. Duhamel is with the Signals and Systems Laboratory-CNRS/LSS, Ecole Supélec, Plateau du Moulon, 91192 GIF-SUR-YVETTE Cedex, France (e-mail: pierre.duhamel@lss.supelec.fr).

M. Charbit and G. Richard are with the Signal and Image Processing Department-ENST/TSI, 75634 PARIS Cedex 13, France (e-mail: maurice. charbit@tsi.enst.fr; gael.richard@tsi.enst.fr).

Digital Object Identifier 10.1109/TSA.2005.858041

A. Error Shaping

According to advanced hearing models for audio coding [2], [3], the perceived distortion is directly related to the spectrum of the coding error. More precisely, one usually considers the error level over specific frequency subbands, called *perceptual* subbands. The definition of these subbands is based on psychoacoustic measurements. Furthermore, no audible distortion is detected provided that, in each subband, the error level remains below a so-called *masking threshold*, which is strongly signal-dependent. For these reasons, the ratio between the noise level and the masking threshold, or noise-to-mask ratio (NMR), is generally considered a relevant subband distortion measure in the context of audio coding. To evaluate the quality of a wide-band signal, a combination of NMR per subband can be used [4], although it is not totally significant.

A noise-shaping which would generate an error level lower than the masking threshold would result in a transparent coding and would require a minimum number of coding bits. This critical number of bits is generally referred to as the *perceptual* entropy (expressed in bits per sample) [5], noted here as E_p . The corresponding bit rate $r_p = (E_p/F_s)$, where F_s is the sample rate, can be considered the optimal working point for a perceptual audio coder. Its mean value for a 16-kHz bandwidth monophonic signal seems to be about 96 kbits/s [6] which is often too much for many audio applications. However, the transparency is not always the ultimate goal of audio coding: the ITU-R [7] specifies that, for diffusion, degradations may be "perceptible, but not annoying". Then, a satisfying rate-distortion trade-off can be reached with an optimization algorithm. Now, the MPEG-2/4 Advanced Audio Coder (AAC), considered as the most efficient state-of-the-art audio coder [8], meets the ITU-R quality specifications at 64 kbits/s per channel [9], [10].

B. Tuning the Encoder

Audio coders of the previous generation (MPEG-1 Layer I and II [11]) make use of uniform scalar quantizers. In this case, a simple approximation of the subband *rate-distortion func-tion*, that relates the signal-to-noise ratio (SNR) to the required number of coding bits, is available. In the optimization process, setting a noise level in one subband is then equivalent to a *bit allocation*. In what follows, choosing a quantizer in a pre-defined set for a particular subband is denoted as a bit-allocation procedure. Coders of the new generation (MPEG-1 Layer III [11], MPEG-2/4 AAC [12], [13]) use nonuniform scalar quantizers associated with a noiseless coding module (Huffman). Thus,

characterizing the subband rate-distortion function is a much more difficult task. Even though global variations are obvious (a large amount of coding bits generates a low SNR), small variations seem unpredictable. In practice, the problem is bypassed with the use of full iterative algorithms, including a local decoder.

Some studies have shown that the computational complexity of the optimization algorithm is critical for an MPEG encoder: in an MPEG-1 Layer III, which has the same quantization stage and optimization algorithm as the MPEG AAC, the predicted complexity for the quantization optimization is 70 MIPS, while the predicted complexity for the total coding process is 190 MIPS [14]. In other words, the optimization algorithm takes approximately half of the total encoder complexity. Then, in the context of real-time systems, a full-iterative optimization algorithm is a serious drawback. Recent solutions to this problem propose advanced techniques in order to accelerate the optimization process [14]–[16], but this generally requires complex recursive structures.

In this paper, we propose a novel way to improve the efficiency of the optimization algorithm, both in terms of signal quality and complexity: we characterize the quantization process in a simple and reliable way, using a statistical model. We show that one can take advantage of these results to build a new optimization algorithm based on classical bit-allocation techniques. Compared to the standard algorithm proposed by MPEG [12], a noticeable performance improvement is observed.

II. FORMULATION OF THE CODING PROBLEM

A. Notations

We assume an audio transform coder and note the block of spectral coefficients over the current time-window as X(k), where $k \in \{0 \cdots N - 1\}$ is a frequency index and N is the transform length. We also assume that each coefficient-block is split into variable-width frequency subbands. We note the limits of subband s as $k_{\min}(s)$ and $k_{\max}(s)$. The level of the audio signal (i.e., the estimation of the signal power) over subband s is

$$P_X(s) = \sum_{k=k_{\min}(s)}^{k_{\max}(s)} X^2(k).$$
 (1)

Spectral coefficients X(k), $k \in \{k_{\min}(s) \cdots k_{\max}(s)\}$ are coded with a quantizer Q_s , using b(s) bits. We note the decoded coefficients as $\hat{X}(k)$. The quantization noise is defined by

$$\varepsilon_Q(k) = X(k) - \hat{X}(k) \tag{2}$$

and the noise level by

$$P_Q(s) = \sum_{k=k_{\min}(s)}^{k_{\max}(s)} \varepsilon_Q^2(k).$$
(3)

B. Optimal Coding With a Fixed Bit Rate

With a fixed output bit rate, the bit-rate constraint is

$$\sum_{s} b(s) \le B_{\max}.$$
 (4)

Recalling the definition of perceptual entropy, if B_{max} is greater than NE_p , transparent coding can be performed theoretically and the coding error can be maintained below the *masking threshold* in each subband

$$\forall s, \quad P_Q(s) \le T_M(s) \tag{5}$$

where $T_M(s)$ is the masking threshold, computed by the psychoacoustic model on the current time-window. However, as noted in Section I, the typical working point of perceptual coders in practical situations corresponds to bit rates smaller than the perceptual entropy, which means $B_{\text{max}} < NE_p$. Thus, there is a need for an optimization algorithm which would distribute the available binary resources among subbands in a way that would disturb the listener the least. Classically, the NMR is used as a subband distortion measure

$$NMR(s) = \frac{P_Q(s)}{T_M(s)}.$$
(6)

Thus, the perceived distortion is directly related to $P_Q(s)$.

In the case of simple quantizers, $P_Q(s)$ and b(s) are related by some simple relationship. For example, with a uniform scalar quantizer working in high resolution, we get

$$P_Q(s) = cP_X(s)2^{-2b(s)}$$
(7)

where c is a constant (overload factor). In this case, a simple bit-allocation procedure can easily control the noise level by setting the number of coding bits b(s). N.S. Jayant *et al.* [17] have shown that, when quantizers work in high resolution mode (i.e., $P_Q(s) \ll P_X(s)$), the optimal solution is obtained when the spectrum of the coding error is parallel to the masking threshold. This principle has been implemented in real coding systems, with satisfying results at a medium bit rate [5], [18]. However this approach does not apply to low bit rates. In this case, popular strategies for efficient iterative bit allocation can be summarized as follows.

- Give bits first to the subband with the highest NMR [19], [20]. This solution tends to give the same value of NMR to all subbands.
- Retrieve bits first to the subband with the lowest signal level (called "water-filling technique") [8]. This solution reduces the distortion on high-energy subbands.
- Give bits first to the subband where the potential gain in NMR is the most important [16]. This solution gives the lowest global NMR over all subbands.

C. Quantization and Coding in the MPEG-AAC

A simplified synopsis of an MPEG AAC codec is presented in Fig. 1. The audio signal is transformed to a frequency domain by a 50% overlap *modified discrete cosine transform* (MDCT) [21]. The effective signal compression is realized in the *quantization module*. The quantization parameter, called *scale-factor*, can be set independently for each subband. The final bit-stream is obtained through a *lossless coding module* (Huffman coding). The decoder has a dual structure. The decoder modules are defined in the MPEG standard to provide full-compatibility between coders and decoders. The coder also requires control modules that are not defined in the MPEG standard in order to allow for future advances in technology that will improve the coding efficiency while remaining compatible. These control modules are the *psychoacoustic model* and the *optimization algorithm*.

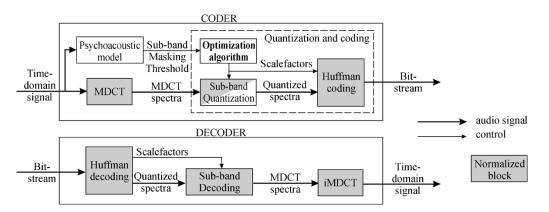


Fig. 1. Synopsis of an MPEG AAC codec.

Based on the psychoacoustic module, the optimization algorithm tunes the quantization parameters by setting scale-factors, the value of which determines the quantization error and the bit rate.

In the coder, the quantization module generates the quantization indexes i(k), corresponding to the spectral coefficients X(k). The MPEG standard defines the decoding function as

$$\forall k \in \{k_{\min}(s) \cdots k_{\max}(s)\}, \quad X(k) = A(s)i^{\frac{1}{3}}(k).$$
 (8)

To simplify notations, we note $x^p = \text{Sign}(x)|x|^p$ when p is not an integer. A(s) is a scaling parameter, depending on the integer scale-factor $\phi(s)$

$$A(s) = 2^{\frac{1}{4}\phi(s)}.$$
 (9)

The decoding function (8) can be split into a subband dependent compression function

$$f_s(x) = A(s)x^{\frac{4}{3}}$$
(10)

and a very simple subband independent decoding function whose reconstruction values are signed integers. The corresponding quantizer R is called the *rounding function*. The quantization process can thus be written as

$$i(k) = R\left(\left(\frac{X(k)}{A(s)}\right)^{\frac{3}{4}}\right) \tag{11}$$

where R is not explicitly defined in the standard. The choice of this function is discussed in Section III-A.

Scale-factors $\phi(s)$ are coded through a single differential Huffman codebook, while quantization indexes i(k) are coded with a set of 12 Huffman codebooks. For a given dynamic range of quantization indexes, either one or two codebooks are possible. The choice is not normalized, and can be made independently for each subband. b_{ϕ} is the number of bits used for coding the set of scale-factors. The total number of bits required for coding the current MDCT spectra is

$$B = b_{\phi} + \sum_{s} b(s). \tag{12}$$

We can see that this expression is not separable along subbands. However, b_{ϕ} does not vary much with the scale-factor values $\phi(s)$. From now on, to simplify the coding problem, we consider that b_{ϕ} is a constant in the optimization.

D. Standard Optimization Algorithm for the MPEG-AAC

In an MPEG-AAC coder, no direct form is available a priori for the relation between the error level $P_Q(s)$ and the number of coding bits b(s) in each subband. Only a parametric expression is available:

- The distortion function relates the scale-factor $\phi(s)$ to the error level $P_Q(s)$, through the quantization stage.
- The rate function relates the scaling parameter $\phi(s)$ to the number of coding bits b(s), through the lossless coding module.

Then, all the classical bit-allocation strategies previously described do not strictly apply in this case. The standard algorithm seeks a suboptimal solution with a two-nested-loop iterative procedure and a local decoder. The inner-loop changes the scale-factor value, independently over frequency subbands, in order to meet the masking constraint (5). The outer-loop performs a global translation of the scale-factor values to meet the total bit-rate constraint. To guarantee the convergence, the scale-factor step is decreased at each iteration.

E. Basics for a New Algorithm

We propose a new way to solve the coding problem in the MPEG AAC coder, the motivation for which is as follows: if it were possible to invert the distortion function, this would result in a direct relationship between $P_Q(s)$ and b(s) (as with a uniform scalar quantizer). Thus, an optimization technique, similar to a single-loop iterative bit-allocation process, could be used.

Inverting the distortion function does not seem to be feasible. Therefore, we use the following procedure: given an error threshold T(s), we search for the scale-factor value $\phi(s)$ that minimizes b(s) under the distortion constraint

$$\forall s, \quad P_Q(s) \le T(s). \tag{13}$$

This so-called *secondary optimization problem* can be quickly solved thanks to an accurate quantization noise model applied in each subband.

Thus, a solution to the main coding problem can be reached with the following algorithm: T(s) is initialized at the masking threshold $T_M(s)$. The secondary problem is solved independently over each subband s. If the resulting bit rate B (see (12)) is greater than B_{max} , the thresholds T(s) are increased and so on until $B \leq B_{\text{max}}$. The global optimization is now separated into two distinct steps: 1) a perceptual model provides the set of iso-quality error thresholds among subbands and 2) given these thresholds, a quantization error model provides the scale-factors resulting in the smallest bit rate.

This procedure relies more on the auditory model than the standard one: given an arbitrary noise level (similar to a "masking" constraint), the quantization error model provides the scale-factors which meet the masking constraint with the lowest bit rate. Thus, the task of finding the adequate thresholds so that the perceptual quality is maximized is left to a perceptual model.

III. SUBBAND MODEL OF THE QUANTIZATION NOISE

In this section, we look for simple solutions to the secondary coding problem: can we find scale-factor values $\phi(s)$, (or equivalently scaling parameter values A(s)), that minimize B under the distortion constraint (13)? Assuming that b_{ϕ} is a constant in (12), this problem can be solved subband by subband by minimizing b(s). We omit the subband index s in the remainder of this section.

A. Setting the Rounding Function

A rounding function R has to be defined to achieve the exact expression of $P_Q(s)$. The MPEG standard [12] proposes

$$R(x) = \text{Sign}(x) \text{Int}(|x| + 0.4054).$$
(14)

Inside each subband, the optimal quantizer should minimize the NMR, i.e., minimize $P_Q(s)$. This criterion is equivalent to the minimum mean square error (MMSE) criterion, and the problem can be solved by a Lloyd-Max procedure [22].

We note $[r_{j-1}, r_j[$ and $[q_{j-1}, q_j[$ respectively as the *j*-th quantization intervals of quantizers R and Q. The corresponding reconstruction points are respectively j and \hat{X}_j . According to (8), we have

$$\hat{X}_{i} = A j^{\frac{4}{3}}.$$
 (15)

The limits of quantization intervals are related through the compression function defined by (10)

$$r_j = f_s^{-1}(q_j). (16)$$

If the reconstruction values are set, the MMSE of quantizer Q is obtained when the nearest neighbor condition is verified [23]

$$q_j = \frac{1}{2}(\hat{X}_j + \hat{X}_{j+1}) = \frac{A}{2}\left(j^{\frac{4}{3}} + (j+1)^{\frac{4}{3}}\right).$$
 (17)

The optimum quantization intervals for R are then

$$r_j = \left[\frac{1}{2}\left(j^{\frac{4}{3}} + (j+1)^{\frac{4}{3}}\right)\right]^{\frac{3}{4}}.$$
 (18)

We can note that

- r₀ ≈ 1 − 0.4054 and r₋₁ ≈ 0.4054 − 1. The optimal quantizer and the one proposed in the MPEG document have the same central interval;
- $r_j \rightarrow j + 0.5$ when $j \rightarrow +\infty$. In high resolution, the optimal quantizer behaves like the "Round" function.

We now assume that the basic quantizer R is the one defined by (18).

B. Deterministic Approach

A first approach consists of choosing the quantization parameters in such a way that the error level never exceeds the given threshold, for any subband and any time-window, on any audio signal. When the error threshold equals the masking threshold, if the masking threshold were an absolute measure, this constraint would be the transparency limit.

The exact expression of the quantization error is obtained by combining (8), (11), and (2)

$$\varepsilon_Q(k) = X(k) - AR^{\frac{4}{3}} \left(\left(\frac{X(k)}{A} \right)^{\frac{3}{4}} \right)$$
(19)

and the distortion is obtained with (3). Solving inequality (13) in a formal way given only (19) is almost impossible. However, under a high-resolution hypothesis, a simplification can be found. We note $\varepsilon_R(k)$ as the error introduced by quantizer R. We have

$$\varepsilon_Q(k) = X(k) \left(1 - \left[1 - \varepsilon_R(k) \left(\frac{A}{X(k)} \right)^{\frac{3}{4}} \right]^{\frac{4}{3}} \right).$$
(20)

When R works in high-resolution mode, it can be reasonably assumed that

$$\left|\varepsilon_{R}(k)\right| \ll \left|\frac{X(k)}{A}\right|^{\frac{3}{4}}$$

With a first-order development around zero, we obtain the asymptotic expression of $\varepsilon_Q(k)$:

$$\varepsilon_Q(k) \sim \frac{4}{3} \varepsilon_R(k) A^{\frac{3}{4}} X^{\frac{1}{4}}(k) \tag{21}$$

and the asymptotic expression of the distortion

$$P_Q \sim \frac{16}{9} A^{\frac{3}{2}} \sum_{k=k_{\min}}^{k_{\max}} \varepsilon_R^2(k) |X(k)|^{\frac{1}{2}}.$$
 (22)

In high resolution, the optimal quantizer is equivalent to the "Round" function, which means $|\varepsilon_R(k)| \leq 1/2$. This leads to an over-estimation of the distortion

$$P_Q \le \frac{4}{9} A^{\frac{3}{2}} \left[\sum_{k=k_{\min}}^{k_{\max}} |X(k)|^{\frac{1}{2}} \right].$$
 (23)

Then, a sufficient condition for the distortion constraint to be true is

$$\frac{4}{9}A^{\frac{3}{2}}\left[\sum_{k=k_{\min}}^{k_{\max}} |X(k)|^{\frac{1}{2}}\right] \le T.$$
(24)

Fig. 2 represents the exact value of P_Q and the over-estimation function for different values of A, with a real signal over an 8-coefficient subband. Fig. 3 represents the corresponding values of b. P_Q is a globally increasing function of A, and b a decreasing function. Thus, a suboptimal solution to the problem is the highest value of A which verifies condition (24), i.e.,

$$A = \left(\frac{9}{4} \frac{T}{\sum_{k=k_{\min}}^{k_{\max}} |X(k)|^{\frac{1}{2}}}\right)^{\frac{2}{3}}.$$
 (25)

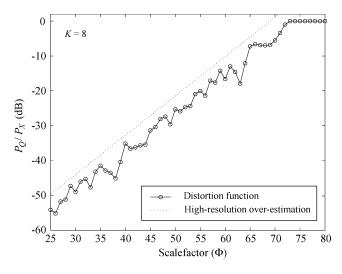


Fig. 2. Example of the distortion function.

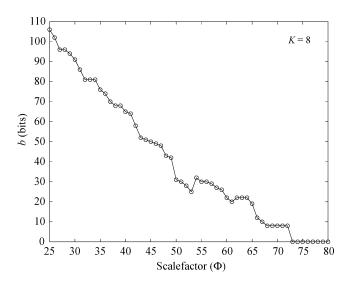


Fig. 3. Example of the rate function, corresponding to the distortion function shown in Fig. 2.

We compare this solution to the optimum (reached with an exhaustive search) in terms of bit rate. We take 300 long windows of audio signal "d" (see Table I), for K = 8 and K = 32, and for different values of the error threshold T, set by the SNR defined by

$$SNR = \frac{P_X}{T}.$$
 (26)

This solution meets the distortion constraint but, as we can see in Fig. 7, it requires a much higher number of coding bits than the optimum.

This is due to the fact that we set the scale-factors in such a way that the upper bound on the quantization noise, for any signal, is smaller than the masking threshold. Even if this upper bound is attainable, such requirements seem unrealistic in practical situations.

C. Statistical Approach

In what follows, we propose another solution, which solves a more realistic problem by relaxing the distortion constraint: we now allow the quantization noise level to exceed the threshold for a given percentage of the time.

1) Statistical Distortion Constraint: In this new situation, P_Q is a random variable. A confidence interval criterion has previously been introduced by L. Karray *et al.* for image coding [24]. We adapt this criterion to our problem and replace constraint (13) by

$$\operatorname{Prob}\{P_Q \le T\} \ge \alpha \tag{27}$$

where $\alpha \in [0, 1]$ is a confidence parameter. It means that we allow the distortion to exceed the threshold, but we control the probability of such occurrences.

2) The Gaussian Model: X(k), $\varepsilon_R(k)$, $\varepsilon_Q(k)$ are now random variables. The probability density function (pdf) of P_Q must be known to solve inequality (27). Its exact expression would be far too complex, so we chose a simple model. Equation (3) shows that, if $\varepsilon_Q(k)$ are independent and equally distributed and if $K = k_{\text{max}} - k_{\text{min}} + 1$ is large enough, according to the Central-Limit theorem [25], P_Q will follow a Gaussian law

$$\sqrt{K} \left(\frac{1}{K} P_Q - \mathbb{E} \left[\varepsilon_Q^2 \right] \right) \xrightarrow{K \to \infty} \mathcal{N}(0, \sigma)$$
(28)

with

$$\tau^2 = \mathbb{E}\left[\varepsilon_Q^4\right] - \mathbb{E}\left[\varepsilon_Q^2\right]^2.$$
⁽²⁹⁾

We note $\sigma_{P_Q}^2$ as the variance of P_Q . The distortion constraint (27) is equivalent to

$$\mathbb{E}[P_Q] + \beta \sigma_{P_Q} \le T \tag{30}$$

with

$$\beta = \sqrt{2} \operatorname{Erf}^{-1}(2\alpha - 1).$$
(31)

 Erf^{-1} is the inverse standard error function (see [26, Sec. 26.2] for details). Equation (28) leads to

$$\begin{cases} \mathbb{E}[P_Q] = K \mathbb{E}\left[\varepsilon_Q^2\right] \\ \sigma_{P_Q}^2 \stackrel{K \to \infty}{\sim} K \sigma^2. \end{cases}$$
(32)

We have also considered a nonasymptotic model using a Gamma-law. This finer model is equivalent to the Gaussian one on large subbands. We expected similar performances on large subbands and an improvement on narrow subbands. However, we observed no significant improvement, and we finally chose to present only the Gaussian model.

3) High-Resolution Solution: Under the Gaussian assumption, we only need to estimate the first and second moments of quantization error ε_Q . Under a high resolution hypothesis, we assume that ε_R and X are independent variables [27]. The asymptotic expression (21) leads to

$$\mathbb{E}\left[\varepsilon_{Q}^{p}\right] \sim \left(\frac{4}{3}\right)^{p} A^{\frac{3p}{4}} \mathbb{E}\left[\varepsilon_{R}^{p}\right] \mathbb{E}\left[|X|^{\frac{p}{4}}\right]. \tag{33}$$

When the quantizer R works in high-resolution mode, ε_R can be modeled by a uniform random variable on [-(1/2), (1/2)[[27]. Then, we have

$$\mathbb{E}\left[\varepsilon_{R}^{p}\right] = \frac{1}{(p+1)2^{p}} \tag{34}$$

Number	Author	Identification	Style	Duration
a	J.J. Cale	"Cocaine"	Rock (instrumental)	8.1 s
b	A. Soler	"Fandango"	Classical (harpsichord)	7.8 s
c	J. Copeland	"Hold On"	Blues (instrumental)	8.6 s
d	G. F. Haendel	"Messiah"	Classical (choir)	7.8 s
e	T. Chapman	"Talkin' About Revolution"	Folk (singing voice)	8.7 s
f	St Germain	"Rose Rouge"	Electronic (instrumental)	8.4 s
g	S. Rollins	"In a Sentimental Mood"	Jazz (traditional)	8.9 s
h	L. v. Beethoven	6th Symphony	Classical (orchestra)	9.0 s

 TABLE I

 AUDIO MATERIAL FOR THE VALIDATION OF THE MODEL

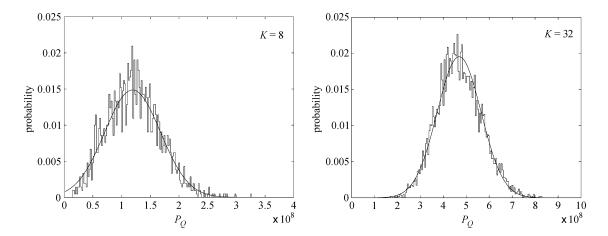


Fig. 4. Gaussian model and histograms of the error level over 300 long windows of signal "d". P_X is normalized to 90 dB. SNR = 18 dB.

and

$$\mathbb{E}\left[\varepsilon_Q^p\right] = a_p A^{\frac{3p}{4}} \mu_{\frac{p}{4}} \tag{35}$$

with

$$a_p = \frac{2^p}{(p+1)3^p}$$
(36)
$$\mu = \mathbb{E}\left[|X|^p\right]$$
(37)

Equation (32) can now be written as

$$\begin{cases} \mathbb{E}[P_Q] \sim K a_2 \mu_{\frac{1}{2}} A^{\frac{3}{2}} \\ \sigma_{P_Q}^2 \sim K \left(a_4 \mu_1 - a_2^2 \mu_{\frac{1}{2}}^2 \right) A^3. \end{cases}$$
(38)

Fig. 4 shows histograms of P_Q (for K = 8 and K = 32) over 300 long windows of signal "d". P_X was normalized to 90 dB, and the scale-factor value is 52, which corresponds to a 18-dB SNR. Our model seems to fit the data accurately, even on the narrow subband (K = 8).

Finally, we obtain an explicit expression of the distortion constraint (30) for large values of K in high-resolution mode

$$\left(Ka_{1}\mu_{\frac{1}{2}} + \beta\sqrt{K\left(a_{2}\mu_{1} - a_{1}^{2}\mu_{\frac{1}{2}}^{2}\right)}\right)A^{\frac{3}{2}} \le T.$$
 (39)

As the rate function is globally decreasing (see Section III-B), a suboptimal solution of the secondary coding problem is

$$A = \left(\frac{T}{Ka_2\mu_{\frac{1}{2}} + \beta\sqrt{2K\left(a_4\mu_1 - a_2^2\mu_{\frac{1}{2}}^2\right)}}\right)^{\frac{5}{3}}.$$
 (40)

To evaluate this solution, we quantize each audio signal from the material provided in Table I, with a scaling parameter determined according to (40) (for details of implementation, see Section IV-B) and estimate $\operatorname{Prob}\{P_Q \leq T\}$ for different values of K. This is called the *threshold verification level* (TVL). Fig. 5 represents the TVL for K = 8 and K = 32. The error threshold for each subband is still set by the specification of the SNR. First, we can observe that the distortion constraint (27) is always met, which confirms that our solution is valid. Second, the TVL increases as the SNR decreases, which means that this solution resembles the deterministic over-estimation in low resolution conditions. Unfortunately, this procedure would also result in a bit-rate waste for low SNR values (the percentage of time when the error level exceeds the given threshold is overestimated). This is attributed to the use of a high-resolution model.

4) Improved Solution: The previous solution was based on high resolution approximations to obtain analytic expressions of $\mathbb{E}[\varepsilon_Q^p]$. Now, we reject this hypothesis, but still keep the Gaussian model. The exact expression of ε_Q is given by (19). A priori, $\mathbb{E}[\varepsilon_Q^p]$ depends on A and on the PDF of MDCT coefficients X. We assume that X follows a centered law (not necessarily Gaussian) of variance σ_X^2 . The corresponding normalized variable \tilde{X} (of variance 1) verifies $X = \sigma_X \tilde{X}$. Thus, if we note

$$A = \sigma_X \tilde{A} \tag{41}$$

we have

$$\varepsilon_Q = \sigma_X \tilde{\varepsilon}_Q \tag{42}$$

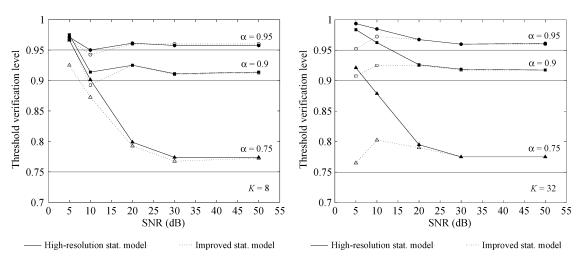


Fig. 5. Threshold verification level for different values of SNR, measured on 2400 long windows (300 windows for each signal).

with

$$\tilde{\varepsilon}_Q = \tilde{X} - \tilde{A}R^{\frac{4}{3}} \left(\left(\frac{\tilde{X}}{\tilde{A}}\right)^{\frac{3}{4}} \right).$$
(43)

This expression is similar to (19). It means that only the quantization error $\tilde{\varepsilon}_Q$, obtained with a normalized signal \tilde{X} , has to be studied. According to (29), (32), and (42), the moments of P_Q are

$$\begin{cases} \mathbb{E}[P_Q] = K\sigma_X^2 \mathbb{E}\left[\hat{\varepsilon}_Q^2\right] \\ \sigma_{P_Q}^2 \stackrel{K \to \infty}{\sim} K\sigma_X^4 \left(\mathbb{E}\left[\tilde{\varepsilon}_Q^4\right] - \mathbb{E}\left[\tilde{\varepsilon}_Q^2\right]^2\right). \end{cases}$$
(44)

Then, the distortion constraint (30) is equivalent to

$$\mathbb{E}\left[\tilde{\varepsilon}_{Q}^{2}\right] + \beta \sqrt{\frac{1}{K}} \left(\mathbb{E}\left[\tilde{\varepsilon}_{Q}^{4}\right] - \mathbb{E}\left[\tilde{\varepsilon}_{Q}^{2}\right]^{2}\right) \leq \frac{T}{K\sigma_{X}^{2}}.$$
 (45)

A suboptimal solution is the highest value of \hat{A} which verifies inequality (45). Finding this solution requires that $\mathbb{E}[\hat{\varepsilon}_Q^2]$ and $\mathbb{E}[\hat{\varepsilon}_Q^4]$ can be evaluated as functions of \hat{A} . Since a general analytic expression is difficult to find, we measure these moments on a corpus made with real audio signals. We split the audio material described in Table I in two parts: the first one, composed of audio signals from "a" to "d", is used for measures (see Fig. 6). An iterative process, describing the measurement curves, is used to seek the suboptimal solution (see Section IV-B).

The second part, composed of audio signals from "e" to "h", is used for verifications. The protocol is similar to the one used for the high-resolution solution. We can see in Fig. 5 that the TVL is significantly more precise at low SNR on the large subband. This result is consistent with our hypothesis: we rejected the high-resolution approximation, but we kept the Gaussian asymptotic model $(K \to \infty)$.

D. Bit-Rate Evaluation

In previous sections, we have proposed three simple suboptimal solutions to the second coding problem. Now, we evaluate how far these solutions are from the optimal one, in terms of bit rate.

We still consider a single subband s, and measure the required number of coding bits b(s). The optimal solution is obtained

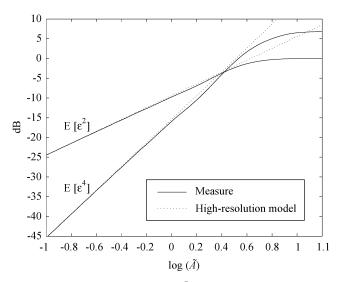


Fig. 6. $\mathbb{E}[\tilde{e}_Q^2]$ and $\mathbb{E}[\tilde{e}_Q^4]$ as a function of \bar{A} , measured over 1200 long windows (300 windows for each signal from "a" to "d").

with an exhaustive search. This technique gives a bit-rate reference, but cannot be used for coding as it is extremely slow. Fig. 7 shows the results for K = 8 and K = 32, and $\alpha = 0.9$.

We can conclude the following.

- 1) The deterministic solution generates a greater bit rate than the others, especially at low SNR.
- 2) The high-resolution statistical model reduces the bit rate significantly. This effect is greater on large subbands.
- 3) The improved statistical model reduces the bit rate at low SNR.

It appears that both statistical models are better than the deterministic solution.

Setting the parameter α is a tradeoff between the TVL and the bit rate. It also denotes the confidence we have in the auditory model. The better tradeoff for solving the second coding problem, as defined in Section II-E, seems to be reached with a high confidence parameter, typically $\alpha = 0.9$. This value will be used in Section IV. If the algorithmic complexity is critical, the high-resolution approximation is better. If not, the improved solution can be used.

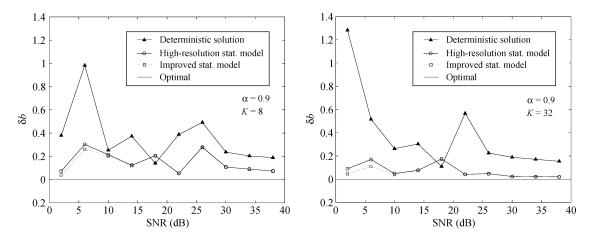


Fig. 7. Bit rate as a function of the SNR, measured on 2400 long windows (300 windows for each signal). $\delta b = (b - b_{opt})/b_{opt}$. b_{opt} is the absolute optimal bit rate, i.e., the minimum bit rate under a strict distortion constraint.

IV. DESCRIPTION OF THE ALLOCATION ALGORITHM

We have described a subband model for the quantization noise. Given an error threshold T(s), we can find the subband parameter A(s), hence the scale-factor value $\phi(s)$, that minimizes the number of coding bits b(s) under a distortion constraint (13).

This section now considers the main coding problem, and aims at minimizing the perceived distortion under a bit-rate constraint. Our model performs a spectral noise shaping by setting the error threshold T(s) for each subband. Then, the optimum solution to the main coding problem can be reached with a single-loop iterative process as described in Section II-E. The progressive degradation of the perceived distortion level (i.e., the calculation of the error thresholds T(s)) will be discussed in the next section.

A. Progressive Degradation of the Perceived Distortion

For a given wide-band MDCT spectrum X(k) and a set of masking thresholds $T_M(s)$, computed by the psychoacoustic model, we look for a set of iso-quality distortion thresholds $T_i(s)$ for which the perceived distortion increases with index *i*. This problem is similar to the one treated in many bit-allocation algorithms and the same techniques should apply here. The solution we propose is based on a combination of several popular techniques: constant NMR for high SNR (first phase), water-filling for medium to low SNR (second phase), with a protection factor to avoid large distortion levels at low frequencies. And finally, a constant SNR degradation for very low SNR (third phase).

On masked subbands, the signal is irrelevant because it is imperceptible to the listener and therefore does not have to be coded $(\hat{X}(k) = 0)$. We set

$$\forall i, \quad T_i(s) = P_X(s) \tag{46}$$

where $P_X(s)$ is defined in (1). Over unmasked subbands (i.e., when $T_M(s) \le P_X(s)$), $T_i(s)$ should satisfy

$$T_M(s) \le T_i(s) \le P_X(s). \tag{47}$$

From now on, we assume that all variables are in dB. For unmasked subbands, we first determine a protection threshold:

TABLE II PROTECTION FACTOR FOR A 48-kHz SAMPLE RATE

Long window		Short window	
s	$\tau(s)$ (dB)	s	$\tau(s)(dB)$
1 - 3	10	1	8
4 - 5	9	2	5
6	8	3 - 11	2
7 - 8	7	12 - 14	0
9 - 10	6		
11 - 12	5		
13	4		
14	3		
15 - 40	2		
41 - 49	0		

 $G(s) = P_X(s) - \tau(s)$. $\tau(s)$ depends on the window size and on the sampling frequency (see Table II). The initialization is made with: $T_0(s) = T_M(s)$.

Each threshold $T_i(s)$ is obtained from $T_{i-1}(s)$, with three different rules, depending on *i*.

• First phase, until $T_i(s) - T_M(s) \le 6 \text{ dB}$

$$\tilde{T}_i(s) = T_{i-1}(s) + r_1$$
$$T_i(s) = \min\left(\tilde{T}_i(s), G(s)\right)$$

• Second phase, until $T_i(s) < G(s)$ for at least one subband

$$\tilde{T}_i(s) = \max\left(\tilde{T}_{i-1}(s), m_{i-1} + r_1\right)$$
$$T_i(s) = \min\left(\tilde{T}_i(s), G(s)\right).$$

• Third phase

$$T_i(s) = T_{i-1}(s) + r_2$$

with $m_i = \min_s(T_i(s))$. r_1 and r_2 are step constants set, respectively, to 1 and 0.25 dB.

B. Implementation of the Subband Model

The moments of MDCT coefficients μ_p are measured with the following classical estimator:

$$\hat{\mu}_{p} = \frac{1}{K} \sum_{k=k_{\min}}^{k_{\max}} |X(k)|^{p}$$
(48)

and the nearest integer scale-factor value is obtained from the scaling parameter value with

$$\phi = \text{Round} \left(4 \log_2(A)\right). \tag{49}$$

To implement the improved statistical solution, $\mathbb{E}[\tilde{\varepsilon}_Q^2]$ and $\mathbb{E}[\tilde{\varepsilon}_Q^4]$ have to be measured as a function of \tilde{A} on test signals of unity variance, and stored. As we can see in Fig. 6, these functions are regular so only a small number of points have to be measured (we took 40 points). The intermediate values are obtained with a log-linear interpolation. We can also notice that the exact values of $\mathbb{E}[\tilde{\varepsilon}_Q^2]$ and $\mathbb{E}[\tilde{\varepsilon}_Q^4]$ are always lower than their high-resolution approximations. This means that the suboptimal value of the scaling parameter A is greater than the one obtained with the high-resolution model, and quite close to it.

As a result, our iterative algorithm is summarized as follows.

1) Initialize A at the high-resolution value defined by (40) and obtain the normalized scaling parameter:

$$\tilde{A} = \frac{A}{\sqrt{\hat{\mu}_2}}.$$

- 2) Interpolate $\mathbb{E}[\hat{\varepsilon}_Q^2](\tilde{A})$ and $\mathbb{E}[\hat{\varepsilon}_Q^4](\tilde{A})$.
- 3) Estimate the left part of the distortion constraint (45). Increase \tilde{A} and iterate steps 2 and 3 until

$$\mathbb{E}\left[\tilde{\varepsilon}_{Q}^{2}\right] + \beta \sqrt{\frac{1}{K} \left(\mathbb{E}\left[\tilde{\varepsilon}_{Q}^{4}\right] - \mathbb{E}\left[\tilde{\varepsilon}_{Q}^{2}\right]^{2}\right)} > \frac{T}{K\mu_{2}}.$$

If the step size for \tilde{A} is small enough (we chose 0.5 dB), the previous value is close to the suboptimal solution. We finally get the nearest scale-factor value with

$$\phi = \operatorname{Round}\left(2\log_2(\mu_2) + 4\log_2(\tilde{A})\right).$$
 (50)

As the initialization value is close to the optimal, this search requires very few iterations.

V. PERFORMANCE EVALUATION

The four main performance criteria for an audio coder, according to N. Jayant [1], are: signal quality, efficiency (bit rate), complexity (computation time) and delay. The delay is fixed by the MPEG standard and the bit rate depends on the application. For a monophonic signal, we consider a 64 kbits/s bit rate, which should generate near perfect quality or perceptible, but not annoying, degradations for some signals, and a 48 kbits/s bit rate for subjective evaluations, which should generate slightly annoying degradations for some signals.

To simplify the evaluation procedures, we evaluated signal quality and complexity for the standard algorithm and only one of our two model-based algorithms. We chose to implement the one based on the high-resolution statistical model, as it seems to provide a good trade-off between complexity and signal quality.

Both optimization algorithms (standard and model-based) are used in the same AAC main profile codec. The sample rate is 48 kHz. The psychoacoustic model is the one proposed in the MPEG standard. The MDCT window is derived from the Kaiser-Bessel function. The switch between long and short windows is enabled.

TABLE III ITU-R Five Point Impairment Scale

Impairment	Grade
Imperceptible	5.0
Perceptible but not annoving	4.0
Slightly annoying	3.0
Annoying	2.0
Very annoying	1.0

A. Signal Quality

The signal quality can be assessed using objective quality measures (see [28] for a selection of six different methods). However, as mentioned in [29], the ultimate test of any audio product is the human listener. A number of subjective test methods have been proposed, amongst which a few have led to ITU recommendations [30]–[32]. In this work, we refer largely to the ITU recommendation BS.1116 [31], which is especially designed for subjective assessment of small impairments in audio systems. The subjective evaluation was carried out at a bit rate of 48 kbits/s since near transparent quality is obtained for both codecs at 64 kbits/s or higher bit rates.

1) Test Procedure: The test followed the common "triple stimulus/hidden reference/double blind" approach. This method consists of presenting three versions of an audio signal: "Reference", "A" and "B", where "Reference" is the reference signal (unprocessed), and where one of the other two versions is a hidden reference (unprocessed)-for example "A"-and the other is the coded version—for example "B". For each trial, the hidden reference ("A" or "B") is randomly chosen. The subject is free to listen to each signal as many times as necessary. Then, the quality of the signals "A" and "B" are assessed using a nearly continuous grading scale (steps of 0.1) between 1.0 (very annoying impairment) and 5.0 (imperceptible impairment), see Table III. Since the listener knows in advance that either "A" or "B" is a hidden reference, at least one grade of 5.0 must be given. Each subject carried out the test individually over a single session. The average duration of a session was 25 min. As advised in [29], listeners are strongly encouraged to guess which signal is the hidden reference even if the impairment is imperceptible (a typical grade of 4.8 or 4.9 is then given in this case). The tests were conducted in a quiet environment using high-quality headphones (Sennheiser eh2270).

2) Test Material: It is widely acknowledged that critical audio test items should be chosen in order to reveal differences among systems. Critical audio material refers to audio excerpts that stress the systems under test. In our case, the selection was done by choosing a subset of excerpts where audio impairments of both coding schemes were the most audible and by favoring the widest variety of musical content and style. All excerpts are monophonic and were played at a sample rate of 48 kHz. Table IV gives the list of the selected test material.

3) Listeners: A total of 16 subjects participated to the listening test. All subjects were familiar with audio systems and two of them were familiar with audio coding evaluation. It is important to note that the authors directly involved in the coder optimization were not included in the test. All subjects underwent a training phase which allowed them to become more experienced listeners in identifying coding artefacts. This training phase was

Number	Author	Identification	Style	Duration
1	J.J. Cale	"Cocaine"	Rock (instrumental)	8.1 s
2	YOU band	"Crescent Serenade"	Modern jazz (octet)	12.1 s
3	Suzanne Vega	"Tom's Dinner"	Singing voice	9.5 s
4	G.F. Haendel	"Messiah"	Classical (choir)	7.8 s
5	J. P. Sousa	"The Stars And Stripes Forever"	Brass band	12.1 s
6	Paul Simon	"Late In The Evening"	Pop (instrumental)	7.9 s
7	M. Ravel	"Alborada Del Gracioso"	Classical (orchestra)	8.4 s
8	HH Band	"Kitchen"	Jazz (traditional)	8.5 s
9	J. Haydn	String Quartet "Kaiser"	Classical (quartet)	15.7 s
10	22 Project Band	"Tea Break"	Blues (instrumental)	9.1 s

 TABLE IV

 Audio Material for Subjective Evaluation. Items 2, 5, and 7–10 are Extracted From RWC Database [35]

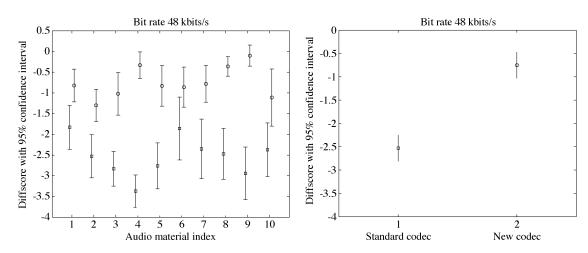


Fig. 8. (Left) Mean diffgrade results over all reliable listeners for each item. (Right) Mean diffgrade results over all listeners and all items for each codec (circles correspond to the new algorithm and squares to the standard codec).

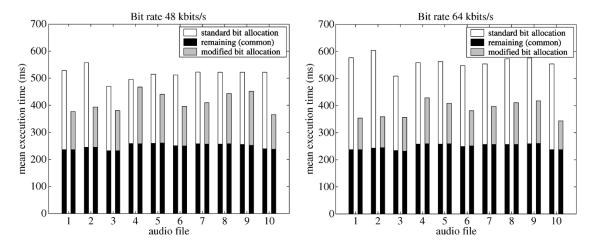


Fig. 9. Mean execution time necessary for coding one time-window, for the audio material provided in Table IV and for bit rates of 64 and 48 kbits/s. The modified bit-allocation procedure uses the high-resolution model-based algorithm.

always guided by a test supervisor. A post-screening of all listeners was carried out to only keep "reliable" listeners. More precisely, this post-screening meant excluding all listeners who failed to recognize the hidden reference in a significant way, i.e., those listeners who gave a grade below 4.5 to at least one hidden reference. After the post-screening stage, ten listeners were judged reliable.

4) Results: The results of the subjective test for the ten reliable subjects are given in Fig. 8. Similarly to [33], the results are given as "diffgrades", which means the grades awarded to the coded version minus the grades awarded to the hidden reference. For example, an impairment grade of 3.0 awarded to the coded version results in a diffgrade of -2.0. Fig. 8 displays the results as mean scores with 95% confidence interval which are determined as follows [34]: first, for each codec *i*, the mean score for each item *j*, is given by

$$m_{ij} = \frac{1}{N} \sum_{k=1}^{N} s_{ijk}$$
(51)

where N is the number of subjects and s_{ijk} is the diffgrade scores given by subject k. The overall mean scores are then the mean of the m_{ij} values. The 95% confidence intervals are computed as

$$\left[m_{ij} - 1.96\frac{\sigma_{ij}}{\sqrt{N}}, \ m_{ij} + 1.96\frac{\sigma_{ij}}{\sqrt{N}}\right]$$
(52)

where σ_{ij} is the standard deviation of the scores s_{ijk} over all subjects.

From these results, it can be clearly seen that our proposed algorithm provides a significantly better quality for all but two test items, for which the diffgrade scores of both codecs are within the 95% confidence intervals. On average (right of Fig. 8), the proposed codec significantly surpasses the standard codec.

B. Complexity

To evaluate the complexity, we measured the mean computation time necessary for coding one time-window, for the material provided in Table IV and for bit rates of 64 and 48 kbits/s.

We characterized both the computation time of the optimization algorithm and the total computation time. We precise that the implementation was made on a MATLAB 6 platform, and that we did not use a fast scheme (FFT based) for the implementation of the filter-bank (MDCT). Thus, the results might slightly differ with a compiled coder (for example from a source code in C), and the total computation time would be lower with a fast MDCT scheme. The results are presented in Fig. 9: bar lengths give the execution time of the entire coding process. The white part represents the execution time of the standard algorithm and the grey part the execution time of the high-resolution model-based algorithm. The black part represents the remaining computation time (window-switching, MDCT and psycho-acoustic model), which is common to both implementations.

From these results, we can conclude the following.

- With the standard algorithm, the optimization and quantization module takes 48% of the computation time at 48 kbits/s and 44% at 64 kbits/s, which fits the predicted results (see Section I).
- For the optimization and quantization module alone, the computation time is reduced by 38% at 48 kbits/s and 56% at 64 kbits/s with our algorithm.
- 3) For the whole coding process, the computation time is reduced by 20% at 48 kbits/s and 31% at 64 kbits/s.

VI. CONCLUSION

This paper proposes a slight change in perspective towards high-quality audio coding: classically, the masking threshold is assumed to define transparency, and lower quality encoded signals are obtained by reference to this transparency threshold. As a result, the control of the actual quantization error level in all subbands is usually quite loose for these lower quality signals. In our approach, we first begin by defining as precisely as possible an error threshold providing the required quality. Then, the quantization stage is tuned in such a way that the corresponding distortion constraint is met with a specific criterion: the error threshold should not be exceeded by more than a percentage of time α . This percentage is introduced because, as expected, the threshold is not an absolute value, but is rather loosely defined. Parameter α thus represents the confidence we have in the perceptual model. Clearly, the perceptual model used in this paper for obtaining iso-quality masking profiles is very simple, and can be improved.

It appears that our new algorithm is more efficient than the standard one proposed in the MPEG standard: according to a normalized subjective listening test, our coding algorithm increases the signal quality, while the computation time is significantly reduced.

In the long term, the main advantage of our optimization scheme is its flexibility toward psychoacoustics: our models for the quantization noise can be used with many models of perceived quality degradation. Then, improved perceptual models should directly result in improved coding efficiency.

REFERENCES

- N. Jayant, J. Johnston, and R. Safranek, "Signal compression based on models of human perception," *Proc. IEEE*, vol. 81, no. 10, pp. 1385–1422, Oct. 1993.
- [2] C. Colomes, M. Lever, Y. F. Dehery, J. B. Rault, and G. Faucon, "A perceptual model applied to audio bit-rate reduction," *J. Audio Eng. Soc.*, vol. 43, no. 4, pp. 233–239, 1995.
- [3] F. Baumgarte, "Improved audio coding using a psychoacoustic model based on a cochlear filter bank," *IEEE Trans. Speech Audio Process.*, vol. 10, no. 7, pp. 495–503, Oct. 2002.
- [4] K. Brandenburg and T. Sporer, "NMR and masking flag: evaluation of quality using perceptual criteria," in *Proc. 11th Int. Conf. Audio Engineering Society*, 1992, pp. 169–179.
- [5] J. D. Johnston, "Transform coding of audio signals using percetual noise criteria," *IEEE J. Select. Areas Commun.*, vol. 6, no. 2, pp. 314–323, Feb. 1988.
- [6] R. Veldhuis, "Bit rates in audio source coding," *IEEE J. Select. Areas Commun.*, vol. 10, no. 1, pp. 86–96, Jan. 1992.
- [7] ITU-R, ITU-R Recommendation BS.1115. Low Bit-Rate Audio Coding, 1994.
- [8] M. Bosi and E. Goldberg, Introduction to Digital Audio Coding and Standard. Norwell, MA: Kluwer, 2002.
- [9] D. Kirby and K. Watanabe, "Report on the Formal Subjective Listening Tests of MPEG-2 NBC Multichannel Audio Coding)," ISO/CEI, Tech. Rep. JTC1/SC29/WG11 N1419, Nov. 1996.
- [10] K. Watanabe, D. Meares, and E. Scheirer, "Report on the MPEG-2 AAC Stereo Verification Tests," ISO/CEI, Tech. Rep. JTC1/SC29/WG11 N2006, Feb. 1998.
- [11] ISO/IEC 11172-3 (Information Technology—Coding of Moving Pictures and Associated Audio for Digital Storage Media at Up to About 1.5 Mbits/s)—Part 3: Audio, International Organization for Standardization, 1993.
- [12] ISO/IEC 13 818-7 (MPEG-2 Advanced Audio Coding, AAC), International Organization for Standardization, 1997.
- [13] ISO/IEC 14496-3 (Information Technology—Very Low Bitrate Audio-Visual Coding—Part 3: Audio), International Organization for Standardization, 1998.
- [14] H. O. Oh, C. J. Song, Y. C. Park, and D. H. Youn, "Low power MPEG audio encoders using simplified psychoacoustic model and fast bit allocation," *IEEE Trans. Consumer Electron.*, vol. 47, no. 3, pp. 613–621, Aug. 2001.
- [15] D. Domazet and M. Kovac, "Advanced software implementation of MPEG-4 AAC audio encoder," in *Proc. 4th EURASIP Conf. Video/Image Processing and Multimedia Communications*, Jul. 2003, pp. 679–684.
- [16] C. H. Yang and H. M. Hang, "Efficient bit assignment strategy for perceptual audio coding," in *Proc. Int. Conf. Acoustics, Speech and Signal Processing*, vol. V, 2003, pp. 405–408.
- [17] N. S. Jayant and P. Noll, Digital Coding of Waveforms: Principles and applications to Speech and Video. Englewood Cliffs, NJ: Prentice-Hall, 1984.
- [18] Y. Mahieux and J. P. Petit, "High-quality audio transform coding at 64 kbps," *IEEE Trans. Commun.*, vol. 42, no. 11, pp. 3010–3019, Nov. 1994.

- [19] D. H. Teh, S. N. Koh, and A. P. Tan, "Efficient bit allocation algorithm for ISO MPEG audio encoder," *Electron. Lett.*, vol. 34, no. 8, pp. 721–722, Apr. 1998.
- [20] K. T. Fung, Y. L. Chan, and W. C. Siu, "A fast bit allocation algorithm for MPEG audio encoder," in *Proc. Int. Symp. Intelligent Multimedia*, *Video and Speech Processing*, May 2001, pp. 5–8.
- [21] J. P. Princen and A. B. Bradley, "Analysis/synthesis filter bank design based on time domain aliasing cancellation," *IEEE Trans. Acoust., Speech, Signal Process.*, vol. ASSP-34, pp. 1153–1161, 1986.
- [22] J. Max, "Quantization for minimum distortion," IRE Trans. Inform.. Theory, vol. IT-6, pp. 7–12, Mar. 1960.
- [23] A. Gersho and R. M. Gray, Vector Quantization and Signal Compression. Norwell, MA: Kulwer, 1992.
- [24] L. Karray, P. Duhamel, and O. Rioul, "Image coding with an L[∞]-norm and confidence interval criteria," *IEEE Trans. Image Process.*, vol. 7, no. 5, pp. 621–631, 1998.
- [25] M. Fisz, Probability Theory and Mathematical Statistics. New York: Wiley, 1963.
- [26] M. Abramowitz and A. Stegun, Handbook of Mathematical Functions. New York: Dover, 1970.
- [27] S. P. Lipshitz, R. A. Wannamaker, and J. Vanderkooy, "Quantization and dither: a theoretical survey," *J. Audio Eng. Soc.*, vol. 40, no. 5, pp. 355–374, May 1992.
- [28] ITU-R, ITU-R Recommendation BS.1387. Method for Objective Measurements of Perceived Audio Quality, 2001.
- [29] T. Grusec, L. Thibault, and G. Soulodre, "Subjective evaluation of high quality audio coding systems: methods and results in the two-channel case," in *Proc. 99th Int. Conf. Audio Engineering Soc.*, New York City, Oct. 1995, preprint 4065.
- [30] ITU-R, IUT-R Recommendation BS.5562. Subjective Assessment of Sound Quality, 1990.
- [31] ITU-R, ITU-R Recommendation BS.1116. Methods for the Subjective Assessment of Small Impairments in Audio Systems Including Multichannel Sound Systems, 1997.
- [32] ITU-R, ITU-R Recommendation BS.1534. Method for the Subjective Assessment of Intermediate Quality Levels of Coding Systems, 2003.
- [33] D. Kirby and K. Watanabe, "Formal subjective testing of the MPEG-2 NBC multichannel coding algorithm," in *Proc. 102th Int. Conf. Audio Engineering Society*, Munich, Germany, Mar. 1997, preprint 4418.
- [34] F. P. Myburg, "Design of a Scalable Parametric Audio Coder," Ph.D. dissertation, Tech. Univ. Eindhoven, Eindhoven, The Netherlands, 2004.
- [35] M. Goto, H. Hashigushi, T. Nishimura, and R. Oka, "RWC music database: popular, classical, and jazz music databases," in *Proc. Int. Conf. Music Information Retrieval*, Oct. 2002.



Olivier Derrien received the Eng. degree in 1998 and the Ph.D. degree in audio processing in 2002, both from the National School of Engineering in Telecommunications (ENST), Paris, France.

In 2002–2003, he was a Teaching and Research Assistant at the University of Paris-XI, Orsay, France. He joined the University of Toulon, Toulon, France, in September 2003 as an Associate Professor in the field of telecommunications. His research interests include audio and multimedia signal processing, especially audio coding and music recognition.



Pierre Duhamel (F'98) received the Eng. degree in electrical engineering from the National Institute for Applied Sciences (INSA) Rennes, France in 1975, the Dr. Eng. degree in 1978, and the Doctorat ès sciences degree in 1986, both from Orsay University, Orsay, France.

From 1993 to 2000, he was a Professor at the National School of Engineering in Telecommunications (ENST), Paris, France, with research activities focused on signal processing for communications. He was Head of the Signal and Image processing

Department from 1997 to 2000. He is now with CNRS/Laboratoire de Signaux et Systemes (LSS), Gif sur Yvette, France, where he is developing studies in signal processing for communications (including equalization, iterative decoding, and multicarrier systems) and signal/image processing for multimedia applications, including source coding, joint source/channel coding, watermarking, and audio processing.

Dr. Duhamel was Chairman of the Digital Signal Processing Committee from 1996 to 1998 and a member of the Signal Processing for Communitcations Committee until 2001. He was an Associate Editor of the IEEE TRANSACTIONS ON SIGNAL PROCESSING from 1989 to 1991, an Associate Editor for the IEEE SIGNAL PROCESSING LETTERS, and a Guest editor for the Special Issue on Wavelets of the IEEE TRANSACTIONS ON SIGNAL PROCESSING.

Maurice Charbit, photograph and biography not available at the time of publication.



Gaël Richard (M'02) received the State Engineering degree from the École Nationale Supérieure des Télécommunications (ENST), Paris, France, in 1990, the Ph.D. degree in the area of speech synthesis in 1994, and the Habilitation à Diriger des Recherches degree in 2001, both from the University of Paris XI.

During 1994–1996, he was with the CAIP Center, Rutgers University, Piscataway, NJ, in the Speech Processing Group of Prof. J. Flanagan, where he explored innovative approaches for speech production. Between 1997 and 2001, he successively worked

for Matra Nortel Communications and Philips Consumer Comunications. In particular, he was the Project Manager of several large-scale European projects in the field of multimodal verification and speech processing. He joined the Department of Signal and Image Processing, ENST, as an Associate Professor in the field of audio and multimedia signals processing. He is co-author of over 50 papers and inventor in a number of patents, and is one of the experts of the European Commission in the field of man/machine interfaces.